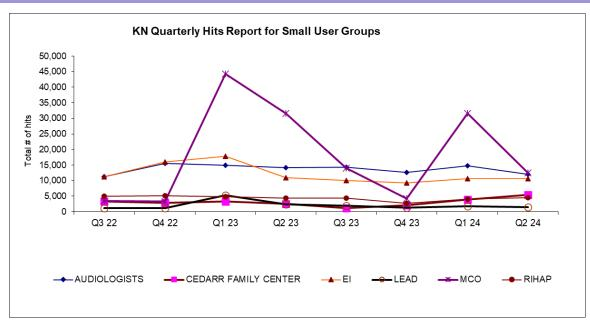




# KIDSNET/RICAIR Performance Measures [Q3 2022 thru Q2 2024]

#### **Quarterly Hits Report for Small User Groups**





<sup>\*</sup> Hits are number of times users have viewed a single page on KIDSNET.

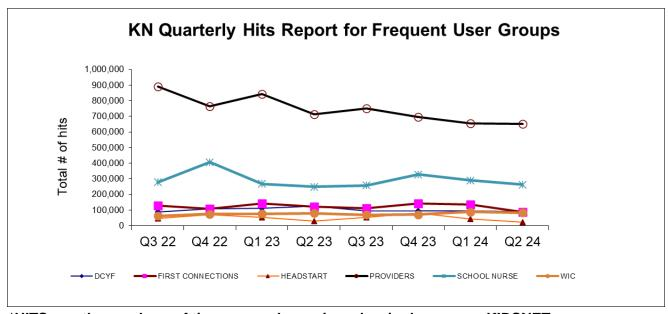
	!															
	Q3 2022	Q4 2	022	Q1	2023	Q2 2	2023	Q3 :	2023	Q4:	2023	Q1:	2024	Q2 :	2024	Q2 FROM LAST
	HITS	HITS	+/-	HITS	+/-	HITS	+/-	HITS	+/-	HITS	+/-	HITS	+/-	HITS	+/-	YEAR
AUDIOLOGISTS	11,310	15,592	37.9%	14,964	-4.0%	14,118	-5.7%	14,261	1.0%	12,662	-11.2%	14,790	16.8%	11,966	-19.1%	-15.2%
*CEDARR FAMILY CTR	3,253	2,829	-13.0%	3,355	18.6%	2,530	-24.6%	1,187	-53.1%	2,010	69.3%	3,894	93.7%	5,423	39.3%	114.3%
El	11,194	15,997	42.9%	17,878	11.8%	10,885	-39.1%	10,051	-7.7%	9,328	-7.2%	10,635	14.0%	10,672	0.3%	-2.0%
LEAD	1,152	1,191	3.4%	5,241	340.1%	2,447	-53.3%	1,884	-23.0%	1,381	-26.7%	1,762	27.6%	1,440	-18.3%	-41.2%
MCO	3,431	3,340	-2.7%	44,264	1225.3%	31,572	-28.7%	13,966	-55.8%	4,208	-69.9%	31,528	649.2%	12,495	-60.4%	-60.4%
RIHAP	4,994	5,078	1.7%	4,876	-4.0%	4,314	-11.5%	4,353	0.9%	2,732	-37.2%	4,083	49.5%	4,551	11.5%	5.5%

Note: +/- column indicates an increase or decrease in hits relative to previous quarters.

<sup>\*</sup> CEDARR FAMILY CTR started in Q3 2010

#### **Quarterly Hits Report for Frequent User Groups**





\*HITS are the numbers of times users have viewed a single page on KIDSNET

	Q3 2022	Q4 2022		2022 Q4 2022		Q3 2022 Q4 2022		23 2022 Q4 2022 Q1 2023 Q2 2023		2023	Q3 2023 Q4 2023		Q1 2024		Q2 2024		Q2 FROM LAST
	HITS	HITS	+/-	HITS	+/-	HITS	+/-	HITS	+/-	HITS	+/-	HITS	+/-	HITS	+/-	YEAR	
*DCYF	87,120	109,095	25.2%	113,442	4.0%	126,758	11.7%	94,703	-25.3%	95,106	0.4%	96,422	1.4%	91,459	-5.1%	-27.8%	
FIRST CONNECTIONS	130,294	108,495	-16.7%	144,051	32.8%	122,962	-19.4%	113,335	-7.8%	143,014	26.2%	134,774	14.0%	88,180	-34.6%	-28.3%	
HEADSTART	47,674	72,226	51.5%	54,700	-24.3%	28,117	-36.8%	53,789	91.3%	81,169	50.9%	43,289	-46.7%	23,408	-45.9%	-16.7%	
PROVIDERS	892,240	765,078	-14.3%	844,787	10.4%	712,830	-17.2%	751,304	5.4%	695,813	-7.4%	656,780	-5.6%	651,079	-0.9%	-8.7%	
SCHOOL NURSE	278,447	406,077	45.8%	267,920	-34.0%	248,558	-4.8%	257,097	3.4%	328,813	27.9%	291,106	-11.5%	262,787	-9.7%	5.7%	
**WIC	62,801	74,319	18.3%	77,042	3.7%	79,859	3.8%	70,153	-12.2%	71,665	2.2%	88,249	23.1%	83,128	-5.8%	4.1%	

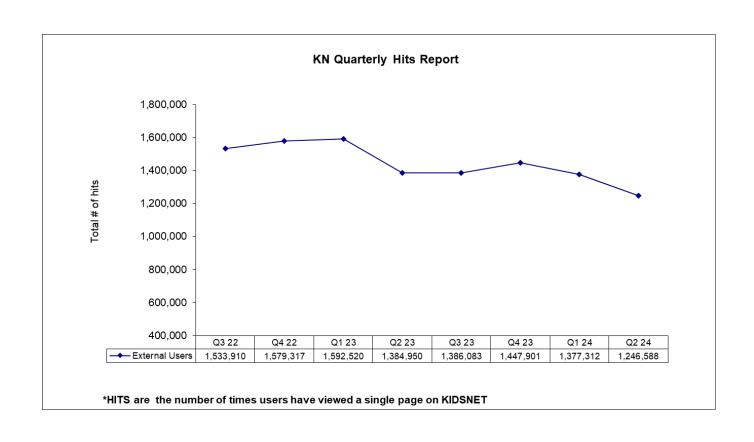
Note: +/- column indicates an increase or decrease in hits relative to previous quarters.

<sup>\*</sup> DCYF started in Q3 2013 and was moved from Small User Group to Frequent User Group in Q2 2018

<sup>\*\*</sup> WIC was moved from Frequent User Groups to Small User groups in Q2 2018 back to Frequent User Group in Q2 2022

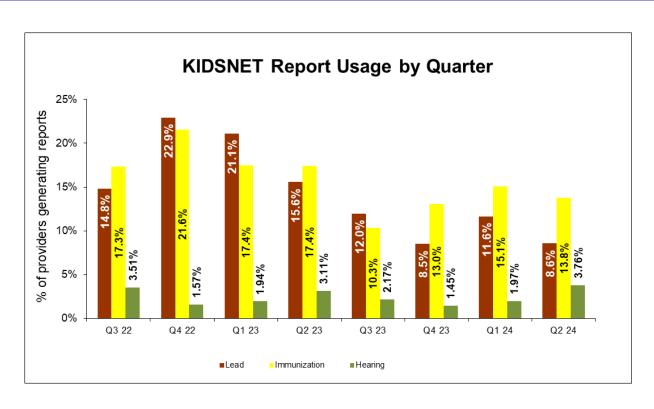
#### Quarterly Hits Report (Aggregated Total)





### Lead, Immunization and Hearing Reports Generated by Providers



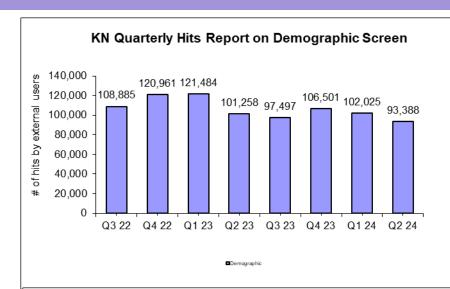


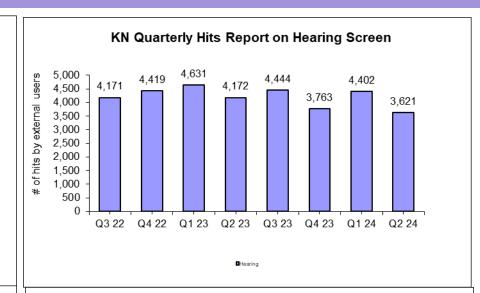
	Q3 22	Q4 22	Q1 23	Q2 23	Q3 23	Q3 23	Q4 23	Q1 24	Q2 24
# of eligible providers	171	170	172	182	184	184	184	186	186

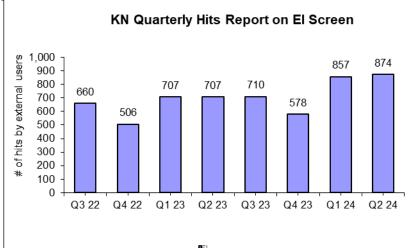
<sup>\*</sup>Eligibility is based on the Primary Care Provider Indicator and Status ( where Potential PCP = "Y" and Status = "ACTIVE")

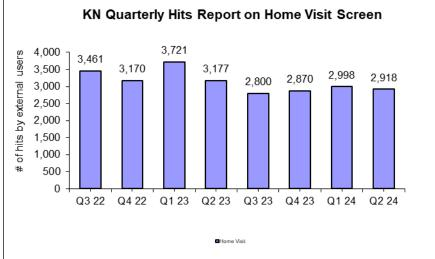
#### Hits by Screen





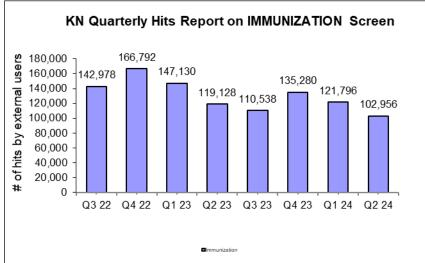




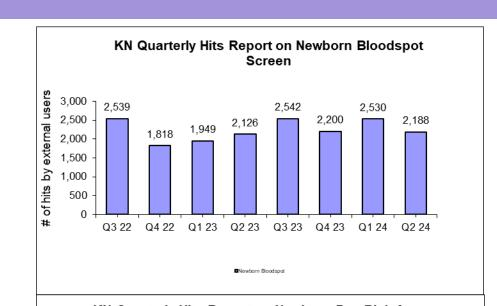


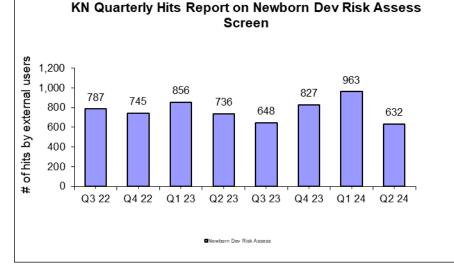
### Hits by Screen cont'd





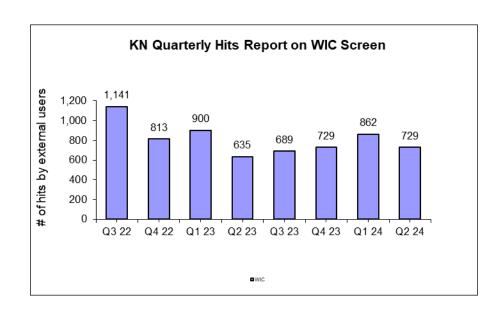






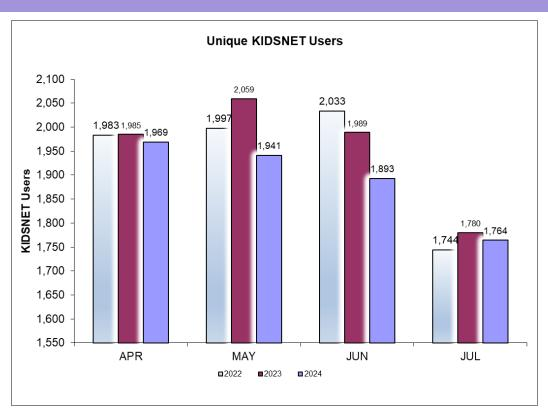
## Hits by Screen cont'd





### Unique KIDSNET/RICAIR Users

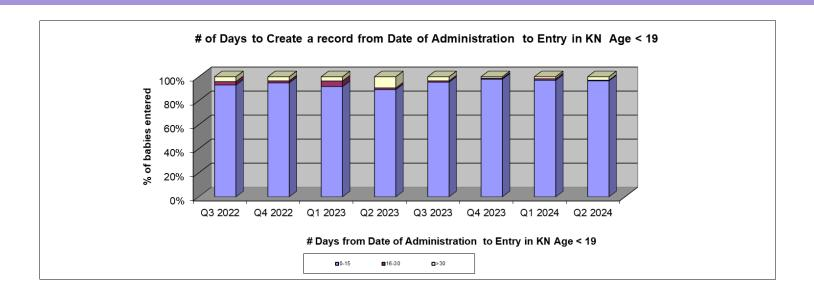




	<u>APR</u>	<u>MAY</u>	<u>JUN</u>	<u>JUL</u>
2022	1,983	1,997	2,033	1,744
2023	1,985	2,059	1,989	1,780
2024	1,969	1,941	1,893	1,764

## Lead Time: Date of Vaccine Administration to Entry in KIDSNET/RICAIR < 19

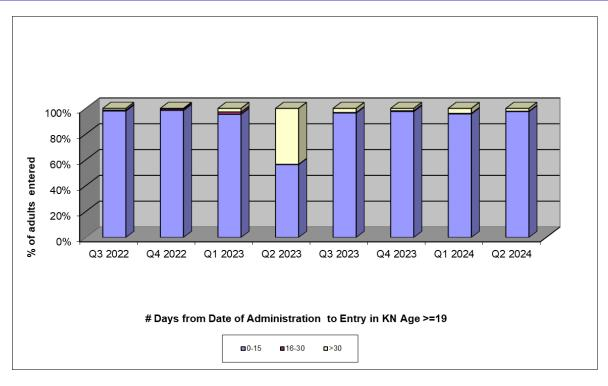




	0-15	16-30	>30
Q3 2022	93.16%	2.83%	4.01%
Q4 2022	94.93%	1.68%	3.38%
Q1 2023	91.90%	4.60%	3.50%
Q2 2023	89.33%	1.38%	9.28%
Q3 2023	95.53%	1.08%	3.39%
Q4 2023	97.99%	0.85%	1.16%
Q1 2024	97.04%	1.34%	1.62%
Q2 2024	96.65%	0.51%	2.84%

## Lead Time: Date of Vaccine Administration to Entry in KIDSNET/RICAIR => 19

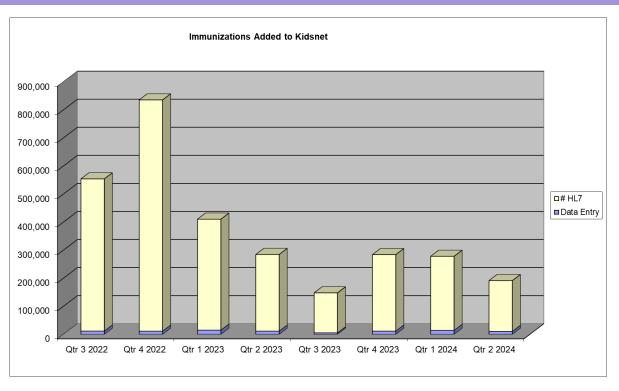




	0-15	16-30	>30
Q3 2022	97.99%	0.74%	1.27%
Q4 2022	98.39%	1.05%	1%
Q1 2023	95.39%	1.89%	2.72%
Q2 2023	56.43%	0.26%	43.31%
Q3 2023	96.41%	0.42%	3.16%
Q4 2023	97.57%	0.68%	1.75%
Q1 2024	95.65%	0.50%	3.84%
Q2 2024	97.51%	0.37%	2.12%

#### Immunizations Added to KIDSNET/RICAIR





	Immunizations added to KN Qtr3 2022 - Qtr2 2024									
	Data Entry	# HL7	Total	TOT Elec	%Electronic	%Data Entered				
Qtr 3 2022	11,604	542,148	553,752	542,148	97.9%	2.1%				
Qtr 4 2022	11,249	824,014	835,263	824,014	98.7%	1.3%				
Qtr 1 2023	14,884	395,295	410,179	395,295	96.4%	3.6%				
Qtr 2 2023	11,438	272,948	284,386	272,948	96.0%	4.0%				
Qtr 3 2023	5,165	142,394	147,559	142,394	96.5%	3.5%				
Qtr 4 2023	11,388	272,450	283,838	272,450	96.0%	4.0%				
Qtr 1 2024	13,916	263,940	277,856	263,940	95.0%	5.0%				
Qtr 2 2024	10,458	180,878	191,336	180,878	94.5%	5.5%				