Rhode Island State Innovation Model (SIM) Test Grant

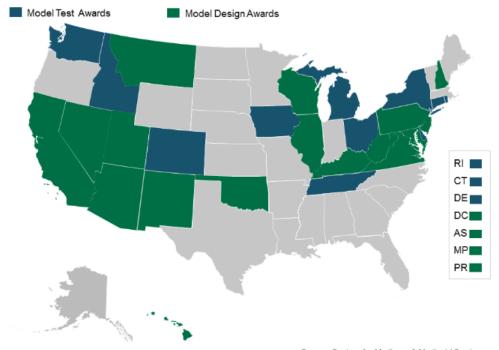
Pursuing Healthcare Transformation

Overview Presentation

April 2017

SIM Background

- \$20 million grant from the Centers for Medicare and Medicaid Services (CMS)
- Transforms the way we deliver and pay for healthcare
- Enhances the way individuals are engaged in their health



SIM Leadership

- SIM Steering Committee
- Interagency Team
- Director Marti Rosenberg
- Core Staff Team



SIM Alignment with Other Initiatives

BHDDH

Mental Health & Substance Use Block Grants

Collaborative Agreement to Benefit Homeless Individuals

Project for Assistance in Transition from Homelessness Program

Healthy Transitions

Strategic Prevention Framework Partnerships for Success

Governor's Office

Reinventing Medicaid

Working Group for Healthcare Innovation

EOHHS

Integrated Care Initiative

Medicaid 1115 Waiver

Medicaid Health Homes

Medicaid Accountable Entities

Medicaid EHR Incentive Program

Home Stabilization Services

Money Follows the Person

Adult Medicaid Quality Grant

RIDOH

Health Equity Zones

Community Health Workers Certification

Community Health Network

RIDOH Academic Center

Public Health Accreditation

Hospital Conversion Act

OHIC

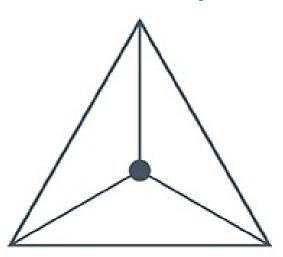
Care Transformation Advisory Committee

Alternative Payment Methodology Committee

The Ultimate Goal

Adapting the Triple Aim

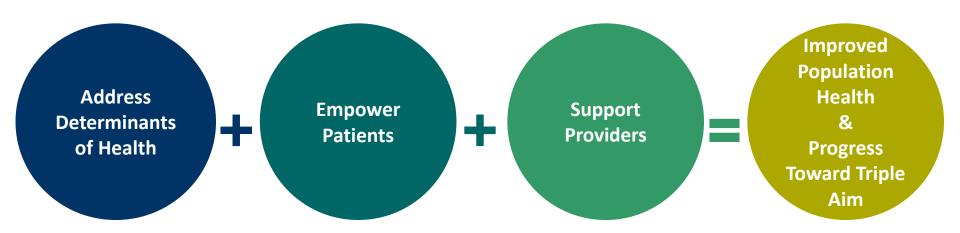
Healthier People



Better Care

Smarter Spending

SIM Theory of Change



What is Health?

"A state of complete physical, mental and social well-being and not merely the absence of disease or infirmity."



"Health is created where we live, learn, work, and play."



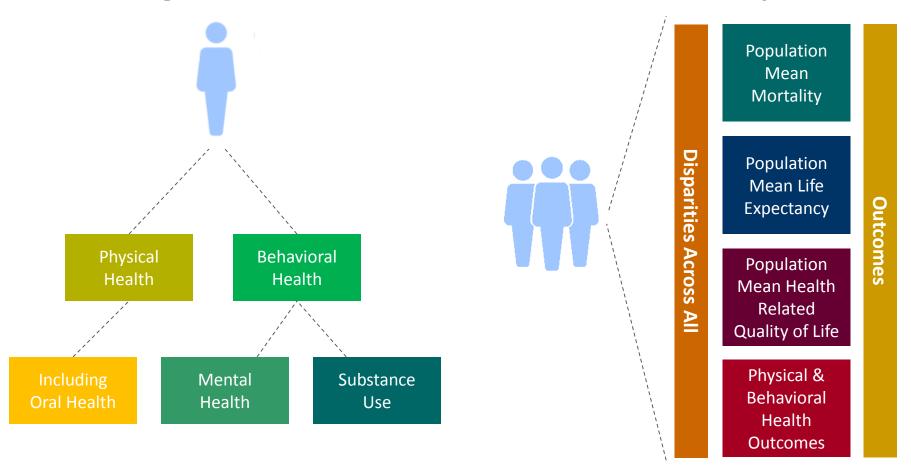
"Health equity [...] is when everyone has the opportunity to attain their full health potential."



What is Population Health?

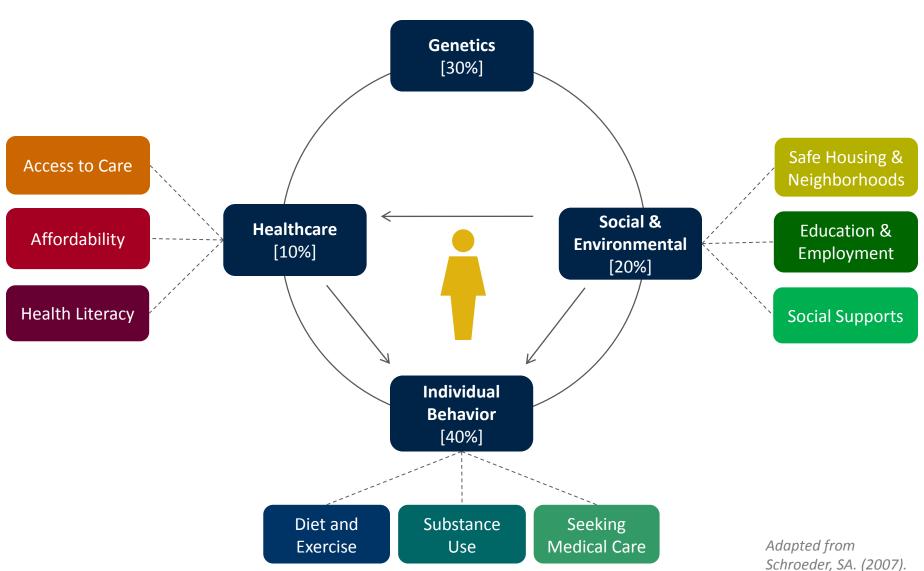
Considering the Whole Person

The Health of Populations



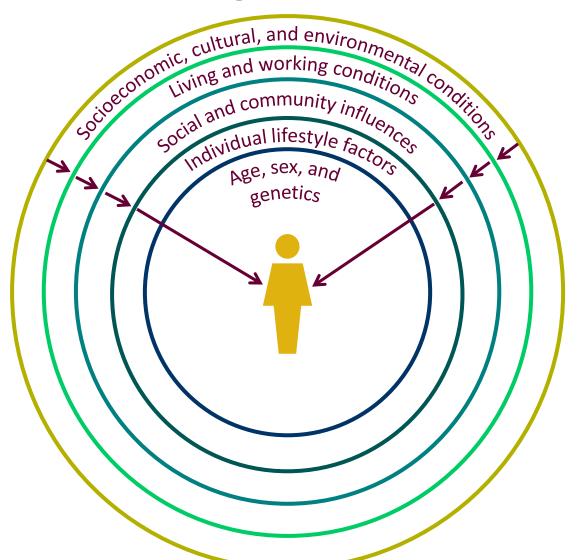
What determines health?





What determines Population Health?

Social Ecological Model of Health



Adapted from Dahlgren & Whitehead, (1992).

SIM Strategies



Planning & Aligning for a Healthy Population





Developing Infrastructure for Quality Care

SIM Health Focus Area Alignment

Chronic Disease

Including Diabetes, Heart Disease, & Stroke

Obesity

Tobacco Use

Depression

Children with Social & Emotional Disturbance

Serious Mental Illness

Opioid Use Disorders

Maternal & Child Health

Statewide CHNA Priorities (HARI)

Chronic Disease

Including Diabetes & Heart
Disease

Mental Illness & Substance Abuse

Maternal & Child Health

HEZ Community Goals

Chronic Disease

Birth Outcomes/
Maternal Child Health

Social & Environmental Conditions

Policy Change

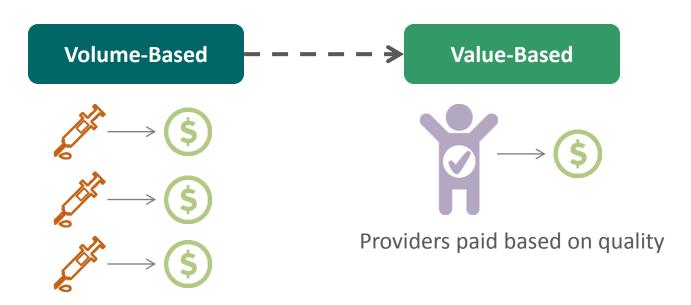
Adapted from HARI CHNA Research Overview slide deck, 2016

What are SIM's health focus areas?

A **report** describing the **physical** and **behavioral health** of Rhode Islanders using **8 focus areas**:

SIM Health Focus Areas							
Obesity	Tobacco Use	Chronic Disease (i.e., Diabetes, Heart Disease, & Stroke)	Maternal & Child Health	Depression	Children with Social & Emotional Disturbance	Serious Mental Illness (e.g. Schizo- phrenia)	Opioid Use Disorders

Linking Payment to Outcomes

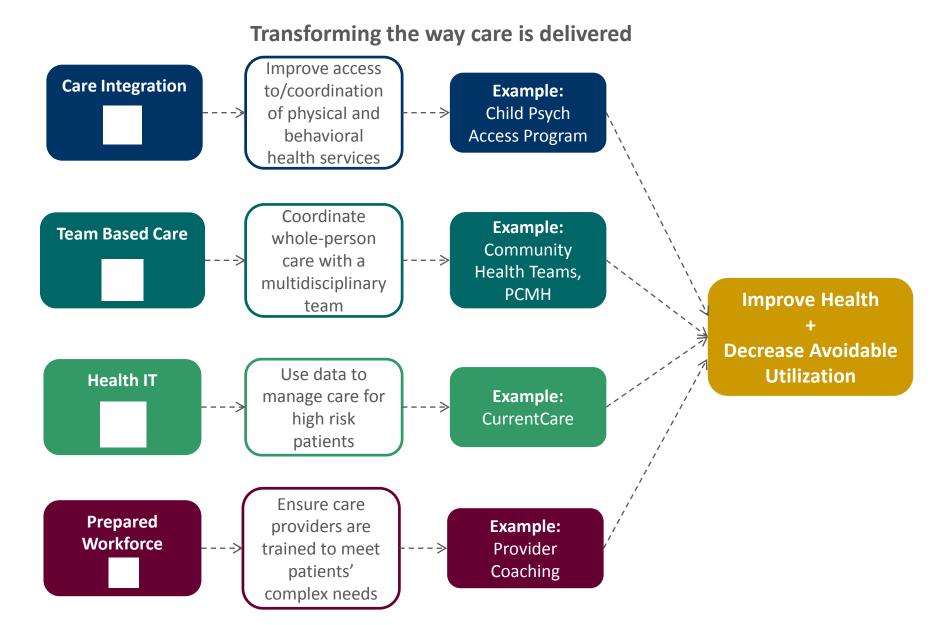


Providers paid based on quantity

Examples of Activities in Rhode Island:

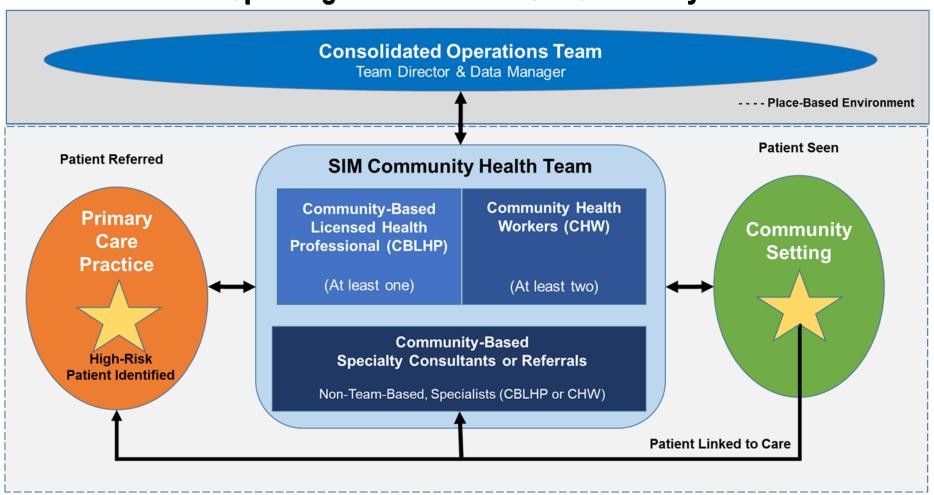
- Office of the Health Insurance Commissioner (OHIC) and Medicaid are working together to implement aligned value-based payment strategies
- OHIC's Affordability Standards
- Governor Raimondo's Reinventing Medicaid Workgroup

What is Healthcare Transformation?

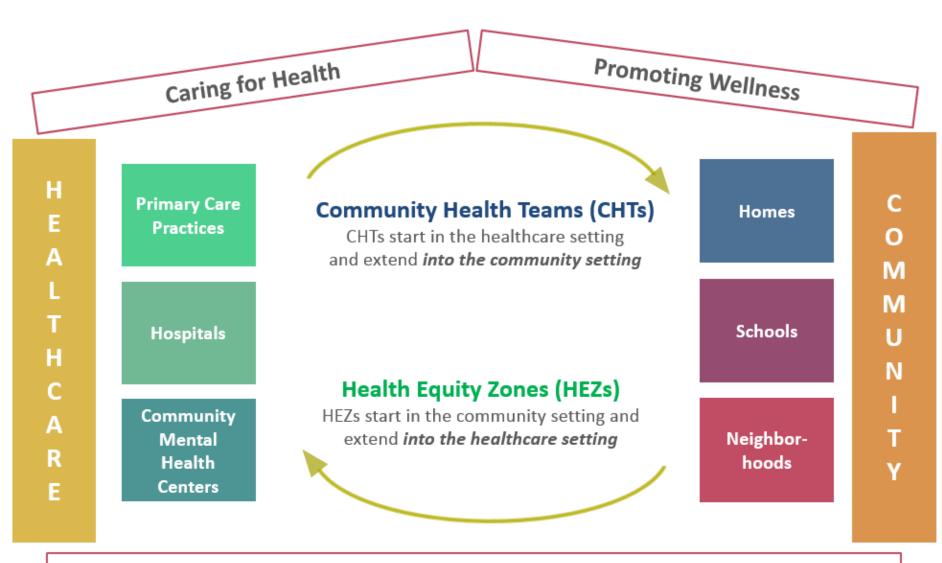


SIM Operating Model for CHTs

Rhode Island Operating Environment for SIM Community Health Teams



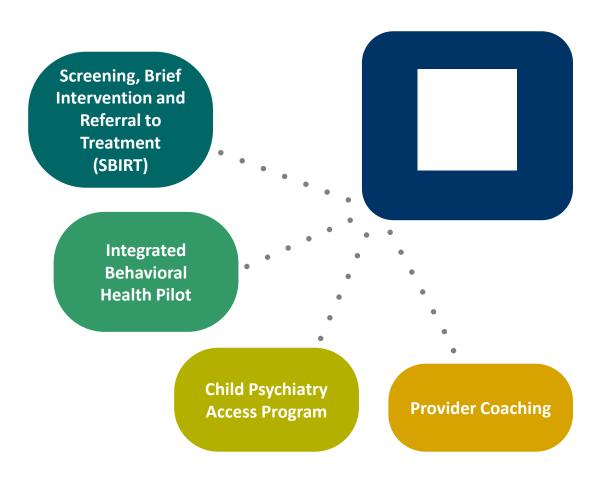
Extending Health Services with CHTs



Addressing Social & Environmental Determinants

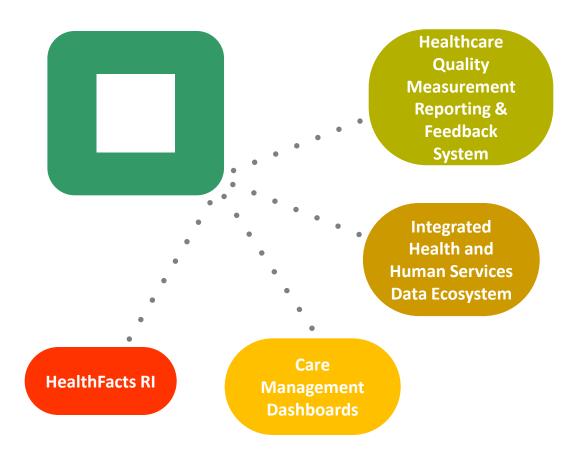
Integrating Physical & Behavioral Health

SIM Investments in Integrated Care



Developing Data Infrastructure to Improve Health Outcomes

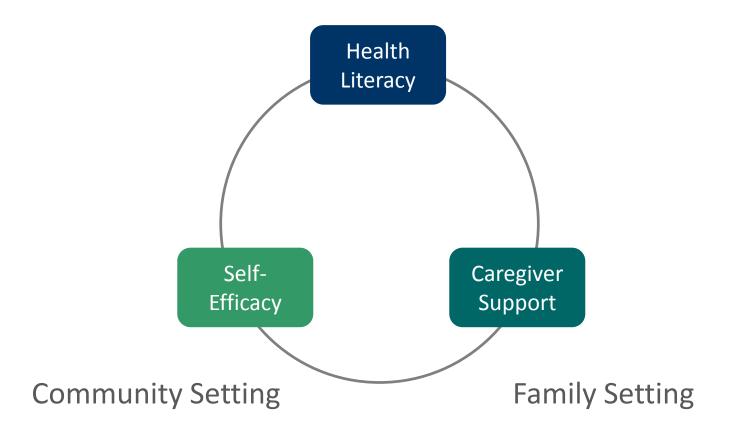
SIM investments in Health Information Technology (HIT)



"Collect data once and analyze many times"

SIM Patient Engagement Priorities

Care Delivery Setting



Transforming the Healthcare Workforce

Stakeholder **Strategic** Engagement **Planning** Gather input from Identify health diverse range of workforce stakeholders transformation • Build consensus for strategies promising strategies • Identify barriers to Develop lasting implementation partnerships across • Identify resources sectors for implementation **Needs Assessment** • Profile current healthcare workforce • Project future healthcare workforce

NEEDS and OPPORTUNITIES

capacity

Inventory educational and training

Prepared Workforce

The Role of Community Health Workers

Community Health Workers (CHWs)

Community Health Worker Workforce



CHWs:

- Are frontline public health workers
- Are trusted members of the community being served
- Connect health services, social services, and the community
- Help address health disparities



RIDOH created a CHW Certification Credential which will:

- Improve compensation and working conditions
- Increase job stability
- Better integrate CHWs into the health system
- Professionalize a new pipeline of health system resources



CHW Workforce Pathway for Professional Advancement

Generalist Community
Health Worker

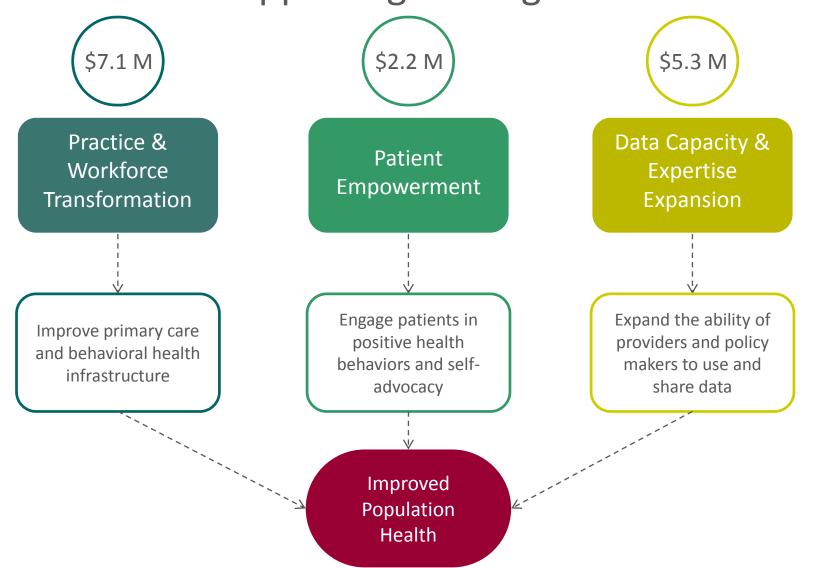


Specialty Community
Health Worker

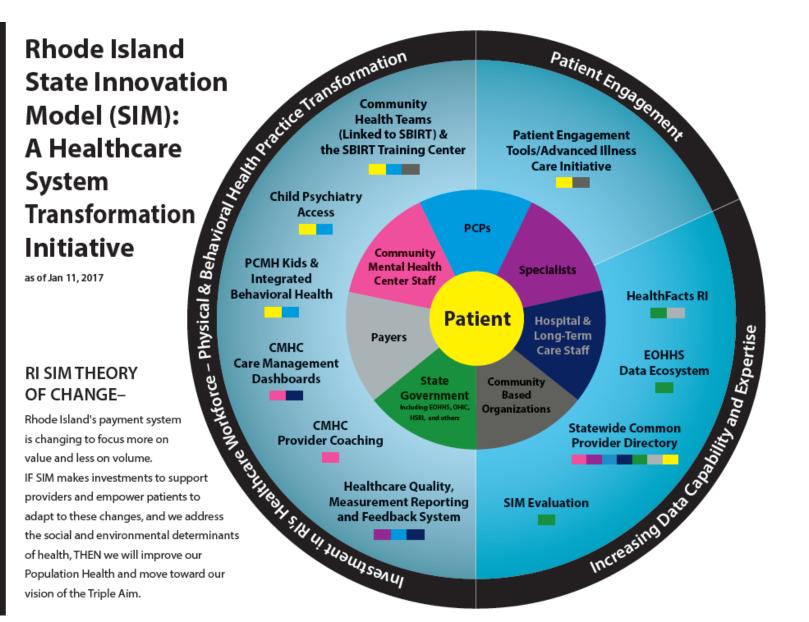
Certified Community
Health Worker

SIM Investments

SIM funds are supporting 3 categories of activities



SIM Transformation Wheel



ansformation c a Health s σ _ e σ

Get Involved

- Host a SIM presentation or listening session
- 2 Stay informed:
 Join our mailing list to receive public meeting notices
- Be part of the conversation:
 Attend SIM public meetings
- Get involved in the work:

 Be part of the future IPH Collaborations

Contact SIM

James Rajotte, MS
James.Rajotte@health.ri.gov

SIM Website:

http://www.eohhs.ri.gov/Initiatives/StateInnovationModel.aspx